TYPES OF INDIAN VISAS FOR ATTENDING A CONFERENCE

There are two ways in which an attendee can apply for a conference visa to visit India:

- 1. **E-Conference Visa**: This type of visa application process is entirely online. The visa issued to the attendee is in a pdf format. The attendee does not have to submit any documents to the Indian Embassy or High Commission.
- 2. Regular/Paper Conference Visa: This type of visa application process is online. Once the online form is submitted, the attendee needs to take a printout of the application form and submit a physical copy of the form along with the requested documents and passport to their nearest Indian Embassy or High Commission. Once the process is complete, the visa will be issued on the passport and returned to the attendee.

SAMPLE e-CONFERENCE VISA FORM

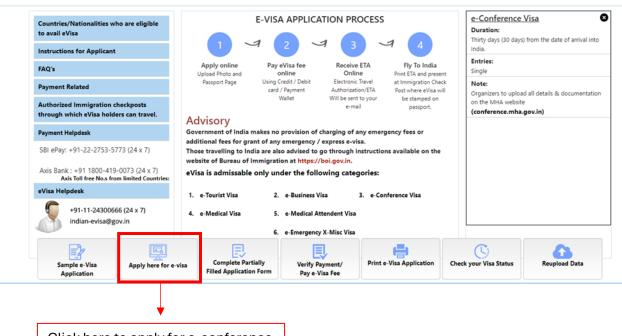
https://indianvisaonline.gov.in/evisa/tvoa.html

Step 1:







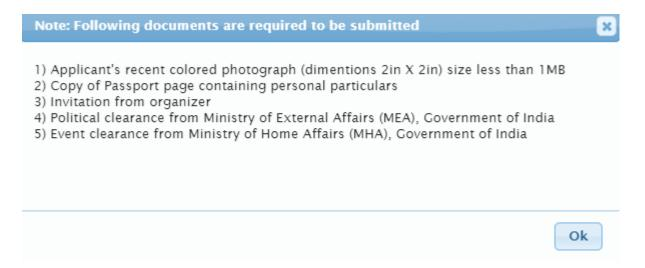


Click here to apply for e-conference visa.

Step 2:

	e-Visa App	nication			
Note: For e-visa ser	vices to Afghan Nationals	s, they must select A	AFGI	HANISTAN nationality	
Nationality/Region*	UNITED STATES OF AMER	RICA	~		
Passport Type*	ORDINARY PASSPORT	,	~		
Port Of Arrival*	DELHI AIRPORT	DELHI AIRPORT 💙		Port of Arrival should be the port of first en	ntry in
Date of Birth*	06/05/1987			India. If you have a connecting flight to Delhi via Mumbai, the port of arrival should be Mumbai.	
Email ID*	0.000.1007				
Re-enter Email ID*					
Visa Service*	eTOURIST VISA — eTourist Visa(for — eTourist Visa(for — eTourist Visa(for — eMEDICAL VISA — eBUSINESS VISA	1 Year)		Vr.	
	ORGANIZED BY A M GOVERNMENT OF IN ADMINISTRATIONS A ORGANIZATIONS AN ORGANIZED BY PRIV	ES/ORGANIZATIONS.	ENTS ENTS NATE	OF THE S OR UT E/ ATTACHED	
Expected Date of Arrival*	06/09/2024				
	692qz7			C	
Please enter above text*	692qz7				
\Box I have read the instructions ,I h	nave all the required docum	ents in scanned pdf fo	rmat	t and photograph in jpg/jpeg format.	
While entering India, Covid related mea	sures shall be applicab	ole as per guidelin	es is	ssued by Govt of India from time to time.	
	_				
	Cont	tinue			

Pop Up:



<u>Step 3:</u>

	Applicant Details Form	
Port of Arrival : DELHI AIRPORT	Save and Continue Save and Temporarily Exit	
Data saved Successfully.Please note down the Te	mporary Application ID :	
Applicant Details		
Surname (exactly as in your Passport)		Surname/Family Name (exactly as in Passport)
Given Name/s (exactly as in your Passport)*		Given Name/s (exactly as in Passport)
Have you ever changed your name? If yes, click the box	\square and give details.	If You have ever changed your Name Please tell us.
Gender*	MALE 🗸	Gender
Date of Birth*	06/05/1987	Date of Birth as in Passport in DD/MM/YYYY format
Town/City of birth*	NEW YORK	Province/Town/City of birth
Country/Region of birth*	UNITED STATES OF AMERICA	Country of birth
Citizenship/National Id No.*	NA	If not applicable Please Type NA
Religion*	OTHERS 🗸	
	AA	
Visible identification marks*	AA	Visible identification marks
Educational Qualification *	OTHERS 🗸	Educational Qualification
Nationality/Region *	UNITED STATES OF AMERICA	Nationality/Region
Did you acquire Nationality by birth or by naturalization? *	By Birth 🗸	Did you acquire Nationality by birth or by naturalization?
Have you lived for at least two years in the country whe	re you are applying visa?	
Passport Details		
Passport Number *	000000000	
Place of Issue *	NEW YORK	Place of Issue
Date of Issue *	09/05/2024	
Date of Expiry *	08/05/2025	
Any other valid Passport/Identity Certificate(IC) held,	Yes No	If Yes Please give Details
* Mandatory Fields		
	Save and Continue Save and Temporarily Exit	

<u>Step 4:</u>

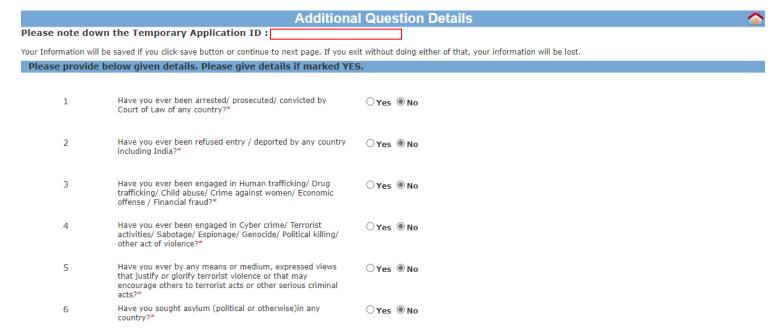
Applicant Details Form				
	Save and Continue Save and Temporal	rilv Exit		
Please note down the Temporary Application ID :				
Your Information will be saved if you click save button or continue	to next page. If you exit without doing either of that	at, your information will be lost.		
Applicant's Address Details				
Present /	Address			
House No./Street*	AA	Applicant's Present Address. Maximum 35 characters (Each Line)		
Village/Town/City*	AA	Village/Town/City		
Country*	UNITED STATES OF AMERICA	Country		
State/Province/District*	GEORGIA	State/Province/District		
Postal/Zip Code*	000000	Postal/Zip Code		
Phone No.		One Contact No is Mandatory		
Mobile No.		Mobile number.		
Email Address	NIKHIL.GOLANI@WEAREMCI.COM			
Click here for same address	✓	Click here for same address		
Permanent	Address			
House No./Street*	AA	Applicant's Permanent Address(with Postal/Zip Code)		
Village/Town/City	AA	Village/Town/City		
State/Province/District		State/Province/District		
Family Details				
Father's		Andiana's Father Name		
Name *	AA	Applicant's Father Name		
Nationality/Region*	UNITED STATES OF AMERICA	Father's Nationality		
Previous Nationality/Region	UNITED STATES OF AMERICA	Previous Nationality of Father		
Place of birth *	AA	Place of birth		
Country/Region of birth *	UNITED STATES OF AMERICA V	Country of birth		
Mother's		Applicant's Mather Name		
Name *	AA	Applicant's Mother Name		
Nationality/Region*	UNITED STATES OF AMERICA	Mother's Nationality		
Previous Nationality/Region	UNITED STATES OF AMERICA	Previous Nationality of Mother		
Place of birth *	AA	Place of birth		
Country/Region of birth *	UNITED STATES OF AMERICA	Country of birth		
		Applicant's Maddel Chris		
Applicant's Marital Status *	SINGLE •	Applicant's Maritial Status		
Were your Parents/Grandparents (paternal/maternal) Pakistan Nationals or Belong to Pakistan held area.	○Yes No	Were your Parents/Grandparents (paternal/maternal) Pakistan Nationals or belong to Pakistan held area? Yes / No		
Profession / Occupation Details of Applicant				
Present Occupation*	OTHERS 🗸			
	AA			
Employer Name/business *	AA	Employer Name / Business		
Designation		Designation		
Address *	AA	Address		
Phone		Phone no		
Past Occupation, if any	Select Occupation 🗸	Past Occupation, if any		
Are/were you in a Military/Semi-Military/Police/Security.	Organization? ○Yes No	If yes,give details		
Save and Continue Save and Temporarily Exit				

<u>Step 5:</u>

Visa Details Form					
Diagonate down the Tompourm Application ID		e and Temporarily	/ Exit		
Please note down the Temporary Application ID					
Your Information will be saved if you click save button or continue	e to next page. If you exit without do	ing either of that,	your information will be lost.		
Details of Visa Sought Type of Visa*	e-Visa				
Visa Service*	eCONFERENCE Visa				
Places to be visited*	DELHI, AGRA, JAIPUR		The second second second		
Places to be visited line 2			If applicable, include cities you are visiting.		
Have you booked any room in Hotel/Resort etc. through any Tour Operator?	Yes ● No ○				
Name of the tour operator	Booked using group reservation link				
Address of the tour operator	Booked using group reservation link				
Name of Hotel/Resort etc	Enter your hotel name				
Place/City of Hotel/Resort etc	Delhi				
Name/subject of the conference	KUBECON & CLOUDNATIVECON INC	DIA 2024			
Duration of conference					
Start date	11/12/2024				
End date	12/12/2024				
Venue of conference Address	YASHOBHOOMI-IICC, SECTOR 25, D	WARKA			
State	DELHI	~			
District	NEW DELHI	~			
Pincode	110077				
Details of organizer of conference					
Name of organizer	THE LINUX FOUNDATION				
Address					
Phone no					
Email id					
Duration of Visa*	30 DAYS				
No. of Entries*	Single		No of Entries		
Port of Arrival in India*	DELHI AIRPORT		Port of arrival in India		
Expected Port of Exit from India	DELHI AIRPORT	~			
Previous Visa/Currently valid Visa Details					
Have you ever visited India before?*	Yes ◉ / No ○		If Yes Please give Details		
Address*	AA				
Cities previously visited in India*	AA		Cities in India visited (comma separated)		
Last Indian Visa No/Currently valid Indian Visa No.*	AA	//	Last Indian Visa no / Currently valid Visa no		
Type of Visa*	CONFERENCE VISA	~	Type of Visa		
Place of Issue*	UNITED STATES OF AMERICA		Place of Issue		
Date of Issue*	01/05/2024		In dd/mm/yyyy format		
Has permission to visit or to extend stay in India previo	usly been refused? ○Yes No		Refuse Details Yes /No		
Other Information					
Countries Visited in Last 10 years	Select countries		If information furnished is found to be incorrect at the time of entry or anytime during stay in India, you will be refused entry.		
SAARC Country Visit Details					
Have you visited SAARC countries (except your own cou	intry) during last 3 years? OYes	s No	Have you visited "South Asian Association for Regional Cooperation" (SAARC) countries (except your own country) during last 3 years? Yes /No		

Reference		
Reference Name in India*	ASHA BERRY	
Address*	MCI GETS INDIA PVT LTD	
State*	DELHI	
District*	NEW DELHI 🗸	
Phone*	+919096051807	Phone no
Reference Name in UNITED STATES OF AMERICA *	EMILY RUF	
Address*	548 MARKET ST,PMB 57274,	
	SAN FRANCISCO, CALIFORNIA, 94104-540	
Phone*	+14157239709	Phone no
	Save and Continue Save and Temporari	lly Exit

Step 6:



☑ I NIKHIL, hereby declare that the information furnished above is correct to the best of my knowledge and belief. in case the information is found false at any stage, I am liable for legal action/deportation/blacklisting or any other action as deemed fit by the Government of India.

Save and Continue Save and Temporarily Exit

Step 7:



Kindly ensure that the photo is as per specifications mentioned below.

In case you are not ready for photo upload you can do it later, Please note down the Temporary Application Id ,close the window and Press Save and Exit .

You can complete your application later using Complete Partially Filled Form option on home page.

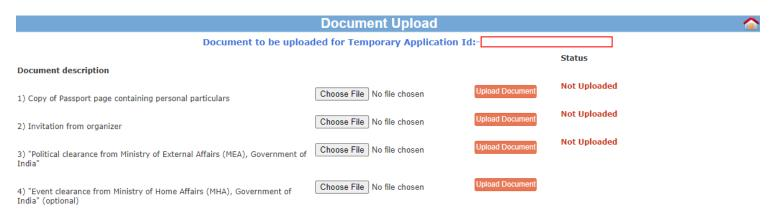
Photo Specifications

- Format □ JPEG
- Size □ Minimum 10 KB , Maximum 1 MB
- The minimum dimensions are 350 pixels (width) x 350 pixels (height).
- Recent front facing photograph with white background to be uploaded by the applicant.
 Do not crop the Passport Image to use it as your recent photograph. Upload clear front facing photograph with preferable white/light coloured background.
- The application is liable to be rejected if the uploaded photograph are not clear and as per specification.

Step 8:

	Upload Photogra	ph	
	The Photo uploaded for Temporary Applicat	ion Id:-	
Click and drag the box to res	ze and select image.		
] 			
	Crop and Save		

Step 9:



Kindly ensure that the document is as per specifications mentioned below.

- i. All documents uploaded by the applicant including business cards, invitation letters etc. must be in English language, failing which e-Visa application would be liable for rejection.
- ii. Format PDF
- iii. Size Minimum 10 KB
- iv. Maximum 300 KB
- v. Passport Upload- Photo page of Passport containing personal details like name, date of birth, nationality, expiry date etc. to be uploaded by the applicant.
- vi. Photo page of Passport uploaded should be of the same passport whose details are provided in Passport Details section.
- vii. The application is liable to be rejected if the uploaded document is not clear and as per specification.

 $\ensuremath{\checkmark}$ I have verified that all the documents are uploaded as per the requirement.

Confirm